

Copia Legal & Medical

# PASSIVE PORTFOLIOS



## **Factsheets March 2023**

**Passive Defensive** 

**Passive Cautious** 

**Passive Moderately Adventurous** 

**Passive Adventuruous** 

**Passive Speculative** 



#### L&M Passive Defensive

#### Managed by Copia Capital Management

#### **Key Information**



#### **Factsheet Date**

31 March 2023

#### **Launch Date**

31 March 2023

#### Wrappers

GIA, ISA, SIPP, Offshore Bond†

#### Min or Max Investment

None

#### **Realignment Frequency**

Every 3 months

#### **Trading Currency**

**GBP** 

#### **Initial Charge**

Nil

#### **Investment Manager**

Copia Capital Management

#### **Management Fee**

0.15% p.a.

#### OCF

0.16% p.a.

# Transaction Cost of underlying funds

0.06% p.a.

#### **Risk Profile**

L&M Passive Defensive

#### **Gross Income Yield**

2.06% p.a.

# **Expected Minimum Investment Term**

5+ years

#### **Description**

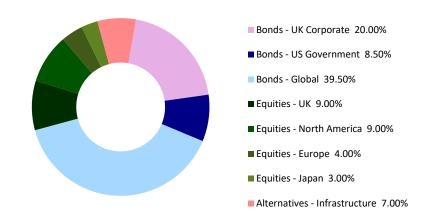
**Objective:** The objective of the Legal & Medical Passive Portfolios is to provide a broadly diversified efficient portfolio for different risk return profiles to grow and preserve capital in real terms over time.

**Strategy:** The strategy uses a Strategic Asset Allocation model of major asset classes with a systematic Tactical Asset Allocation overlay.

**Approach:** This approach is for looking to grow and preserve capital over the long term investment time horizon where there is need for a portfolio diversified across multiple asset classes and geographies. This approach is only available to those clients advised by Legal & Medical Investments Ltd.

#### Asset Mix\*\*

Name	Weighting %
Legal & General Sh Dated GBP Corp Bond Index C Acc	10.00
Vanguard Global ShortTm Corp Bd Idx GBP Hdg Acc	15.50
Vanguard U.K. ShTrm Invt Grd Bd Idx GBP Acc	10.00
Vanguard Global Short-Term Bond Index GBP Hgd Acc	15.50
Vanguard Global Corporate Bond Index GBP Hgd Acc	8.50
Vanguard U.S. Government Bond Index GBP Hedged Acc	8.50
Fidelity Index UK P Acc	9.00
Fidelity Index US P Acc	9.00
HSBC European Index Acc C	4.00
Fidelity Index Japan P Acc	3.00
VT RM Alternative Income F GBP Acc	4.00
Legal & General Global Infrastructure Index C Acc	3.00





#### L&M Passive Defensive Continued...

#### **Risk**

The model portfolio is managed by Copia Capital Management, the investment manager, to fulfil the model's investment strategy and objectives. The investment manager may make changes to the investments held without notice. Clients are agreeing to the investment model as recommended by an Adviser and may not be investing into the specific assets included in this report. The portfolio report includes the assets held at the date published. The portfolio report will be updated and made available as soon as is practicable following a change made by the investment manager

The value of investments can fall as well as rise and are not guaranteed. Clients may get back less than originally invested. Consideration should be given to whether it is felt that the outcome of any risk assessment is accurate and advice should be sought for factors such as investment objectives, the investment term, attitude to risk, capacity for investment loss and the level of inflation.

Past performance takes into account the charges and expenses of the underlying ETFs and Funds. Other charges, such as Copia's Management Charge, platform and Adviser charges will have the effect of reducing investment performance. This illustrative document is intended for clients where advice has been given by Advisers. Figures quoted relate to the past and past performance is not a reliable indicator of future performance. Models are prepared in accordance with tolerance to risk and not client circumstances. Copia only exercises discretion in terms of the model portfolio's composition and its rebalancing so that it continues to meet its overall generic strategy and objectives; the model is not referable to any specific client. Information from given sources is taken to be reliable and accurate, which Copia cannot warrant for accuracy or completeness.

Although Copia Capital Management's information providers, including without limitation, MSCI ESG Research LLC and its affiliates ("the ESG Parties"), obtain information (the "information") from sources they consider to be reliable, none of the ESG parties warrants or guarantees the originality, accuracy and/or completeness of any data herein and expressly disclaim all express or implied warranties, including those of merchantability and fitness for a particular purpose. The information may only be used for your internal use and may not be reproduced or disseminated in any form and may not be used as a basis, or a component of, any financial instruments or products or indices. Further none of the information can in and of itself can be used to determine which securities to buy or sell or when to buy or sell them. None of the ESG Parties shall have any liability for any errors or omissions in connection with any data herein, or any liability for any direct, indirect, special punitive, consequential or any other damages (including loss or profits) even if notified of the possibility of such damages.

Copia Capital Management, a trading name of Novia Financial plc. Novia Financial plc is a limited company registered in England & Wales, Register Number: 06467886. Registered office: Cambridge House, Henry Street, Bath, Somerset BA1 1JS. Novia Financial plc is authorised and regulated by the Financial Conduct Authority (FRN: 481600).

- \*Realignments may take place as per manager discretion.
- \*\*Best value fund share class available to Copia to be used.
- † Asset Allocation in the offshore bond wrapper may be significantly different to that of other wrappers as certain securities may not be available for investment.



#### **L&M Passive Cautious**

#### Managed by Copia Capital Management

#### **Key Information**



#### **Factsheet Date**

31 March 2023

#### **Launch Date**

31 March 2023

#### Wrappers

GIA, ISA, SIPP, Offshore Bond†

#### Min or Max Investment

None

#### **Realignment Frequency**

Every 3 months

#### **Trading Currency**

**GBP** 

#### **Initial Charge**

Nil

#### **Investment Manager**

Copia Capital Management

#### **Management Fee**

0.15% p.a.

#### OCF

0.17% p.a.

# Transaction Cost of underlying funds

0.04% p.a.

#### **Risk Profile**

**L&M Passive Cautious** 

#### **Gross Income Yield**

2.21% p.a.

#### Expected Minimum Investment Term

5+ years

#### **Description**

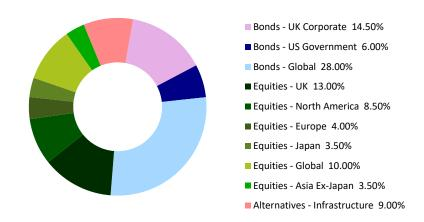
**Objective:** The objective of the Legal & Medical Passive Portfolios is to provide a broadly diversified efficient portfolio for different risk return profiles to grow and preserve capital in real terms over time.

**Strategy:** The strategy uses a Strategic Asset Allocation model of major asset classes with a systematic Tactical Asset Allocation overlay.

**Approach:** This approach is for looking to grow and preserve capital over the long term investment time horizon where there is need for a portfolio diversified across multiple asset classes and geographies. This approach is only available to those clients advised by Legal & Medical Investments Ltd.

#### Asset Mix\*\*

Name	Weighting %
Legal & General Sh Dated GBP Corp Bond Index C Acc	7.50
Vanguard Global ShortTm Corp Bd Idx GBP Hdg Acc	11.00
Vanguard U.K. ShTrm Invt Grd Bd Idx GBP Acc	7.00
Vanguard Global Short-Term Bond Index GBP Hgd Acc	11.00
Vanguard Global Corporate Bond Index GBP Hgd Acc	6.00
Vanguard U.S. Government Bond Index GBP Hedged Acc	6.00
Fidelity Index UK P Acc	13.00
Fidelity Index US P Acc	8.50
HSBC European Index Acc C	4.00
Fidelity Index Japan P Acc	3.50
Fidelity Index World P Acc	7.50
Legal & General Global Health & Pharma Index I Acc	2.50
HSBC Pacific Index Accumulation S	3.50
VT RM Alternative Income F GBP Acc	5.00
Legal & General Global Infrastructure Index C Acc	4.00





# L&M Passive Cautious Continued...

#### **Risk**

The model portfolio is managed by Copia Capital Management, the investment manager, to fulfil the model's investment strategy and objectives. The investment manager may make changes to the investments held without notice. Clients are agreeing to the investment model as recommended by an Adviser and may not be investing into the specific assets included in this report. The portfolio report includes the assets held at the date published. The portfolio report will be updated and made available as soon as is practicable following a change made by the investment manager

The value of investments can fall as well as rise and are not guaranteed. Clients may get back less than originally invested. Consideration should be given to whether it is felt that the outcome of any risk assessment is accurate and advice should be sought for factors such as investment objectives, the investment term, attitude to risk, capacity for investment loss and the level of inflation.

Past performance takes into account the charges and expenses of the underlying ETFs and Funds. Other charges, such as Copia's Management Charge, platform and Adviser charges will have the effect of reducing investment performance. This illustrative document is intended for clients where advice has been given by Advisers. Figures quoted relate to the past and past performance is not a reliable indicator of future performance. Models are prepared in accordance with tolerance to risk and not client circumstances. Copia only exercises discretion in terms of the model portfolio's composition and its rebalancing so that it continues to meet its overall generic strategy and objectives; the model is not referable to any specific client. Information from given sources is taken to be reliable and accurate, which Copia cannot warrant for accuracy or completeness.

Although Copia Capital Management's information providers, including without limitation, MSCI ESG Research LLC and its affiliates ("the ESG Parties"), obtain information (the "information") from sources they consider to be reliable, none of the ESG parties warrants or guarantees the originality, accuracy and/or completeness of any data herein and expressly disclaim all express or implied warranties, including those of merchantability and fitness for a particular purpose. The information may only be used for your internal use and may not be reproduced or disseminated in any form and may not be used as a basis, or a component of, any financial instruments or products or indices. Further none of the information can in and of itself can be used to determine which securities to buy or sell or when to buy or sell them. None of the ESG Parties shall have any liability for any errors or omissions in connection with any data herein, or any liability for any direct, indirect, special punitive, consequential or any other damages (including loss or profits) even if notified of the possibility of such damages.

Copia Capital Management, a trading name of Novia Financial plc. Novia Financial plc is a limited company registered in England & Wales, Register Number: 06467886. Registered office: Cambridge House, Henry Street, Bath, Somerset BA1 1JS. Novia Financial plc is authorised and regulated by the Financial Conduct Authority (FRN: 481600).

- \*Realignments may take place as per manager discretion.
- \*\*Best value fund share class available to Copia to be used.
- † Asset Allocation in the offshore bond wrapper may be significantly different to that of other wrappers as certain securities may not be available for investment.



## **L&M Passive Moderately Adventurous**

Managed by Copia Capital Management

#### **Key Information**



#### **Factsheet Date**

31 March 2023

#### **Launch Date**

31 March 2023

#### Wrappers

GIA, ISA, SIPP, Offshore Bond†

#### Min or Max Investment

None

#### **Realignment Frequency**

Every 3 months

#### **Trading Currency**

**GBP** 

#### **Initial Charge**

Nil

#### **Investment Manager**

Copia Capital Management

#### **Management Fee**

0.15% p.a.

#### OCF

0.18% p.a.

# Transaction Cost of underlying funds

0.04% p.a.

#### **Risk Profile**

L&M Passive Moderately Adventurous

#### **Gross Income Yield**

2.26% p.a.

# **Expected Minimum Investment Term**

5+ years

#### **Description**

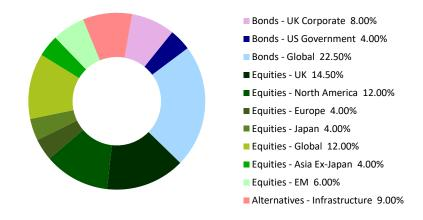
**Objective:** The objective of the Legal & Medical Passive Portfolios is to provide a broadly diversified efficient portfolio for different risk return profiles to grow and preserve capital in real terms over time.

**Strategy:** The strategy uses a Strategic Asset Allocation model of major asset classes with a systematic Tactical Asset Allocation overlay.

**Approach:** This approach is for looking to grow and preserve capital over the long term investment time horizon where there is need for a portfolio diversified across multiple asset classes and geographies. This approach is only available to those clients advised by Legal & Medical Investments Ltd.

#### Asset Mix\*\*

Name	Weighting %
Legal & General Sh Dated GBP Corp Bond Index C Acc	8.00
Vanguard Global ShortTm Corp Bd Idx GBP Hdg Acc	8.00
Vanguard Global Short-Term Bond Index GBP Hgd Acc	8.50
Vanguard Global Corporate Bond Index GBP Hgd Acc	6.00
Vanguard U.S. Government Bond Index GBP Hedged Acc	4.00
Fidelity Index UK P Acc	14.50
Fidelity Index US P Acc	12.00
HSBC European Index Acc C	4.00
Fidelity Index Japan P Acc	4.00
Fidelity Index World P Acc	9.00
Legal & General Global Health & Pharma Index I Acc	3.00
HSBC Pacific Index Accumulation S	4.00
Pictet-China Index-I GBP	3.00
Legal & General Global Emerging Markets Indx C Acc	3.00
VT RM Alternative Income F GBP Acc	5.00
Legal & General Global Infrastructure Index C Acc	4.00





## **L&M Passive Moderately Adventurous**

Continued...

#### **Risk**

The model portfolio is managed by Copia Capital Management, the investment manager, to fulfil the model's investment strategy and objectives. The investment manager may make changes to the investments held without notice. Clients are agreeing to the investment model as recommended by an Adviser and may not be investing into the specific assets included in this report. The portfolio report includes the assets held at the date published. The portfolio report will be updated and made available as soon as is practicable following a change made by the investment manager

The value of investments can fall as well as rise and are not guaranteed. Clients may get back less than originally invested. Consideration should be given to whether it is felt that the outcome of any risk assessment is accurate and advice should be sought for factors such as investment objectives, the investment term, attitude to risk, capacity for investment loss and the level of inflation.

Past performance takes into account the charges and expenses of the underlying ETFs and Funds. Other charges, such as Copia's Management Charge, platform and Adviser charges will have the effect of reducing investment performance. This illustrative document is intended for clients where advice has been given by Advisers. Figures quoted relate to the past and past performance is not a reliable indicator of future performance. Models are prepared in accordance with tolerance to risk and not client circumstances. Copia only exercises discretion in terms of the model portfolio's composition and its rebalancing so that it continues to meet its overall generic strategy and objectives; the model is not referable to any specific client. Information from given sources is taken to be reliable and accurate, which Copia cannot warrant for accuracy or completeness.

Although Copia Capital Management's information providers, including without limitation, MSCI ESG Research LLC and its affiliates ("the ESG Parties"), obtain information (the "information") from sources they consider to be reliable, none of the ESG parties warrants or guarantees the originality, accuracy and/or completeness of any data herein and expressly disclaim all express or implied warranties, including those of merchantability and fitness for a particular purpose. The information may only be used for your internal use and may not be reproduced or disseminated in any form and may not be used as a basis, or a component of, any financial instruments or products or indices. Further none of the information can in and of itself can be used to determine which securities to buy or sell or when to buy or sell them. None of the ESG Parties shall have any liability for any errors or omissions in connection with any data herein, or any liability for any direct, indirect, special punitive, consequential or any other damages (including loss or profits) even if notified of the possibility of such damages.

Copia Capital Management, a trading name of Novia Financial plc. Novia Financial plc is a limited company registered in England & Wales, Register Number: 06467886. Registered office: Cambridge House, Henry Street, Bath, Somerset BA1 1JS. Novia Financial plc is authorised and regulated by the Financial Conduct Authority (FRN: 481600).

- \*Realignments may take place as per manager discretion.
- \*\*Best value fund share class available to Copia to be used.
- † Asset Allocation in the offshore bond wrapper may be significantly different to that of other wrappers as certain securities may not be available for investment.



#### **L&M Passive Adventurous**

#### Managed by Copia Capital Management

#### **Key Information**



#### **Factsheet Date**

31 March 2023

#### **Launch Date**

31 March 2023

#### Wrappers

GIA, ISA, SIPP, Offshore Bond†

#### Min or Max Investment

None

#### **Realignment Frequency**

Every 3 months

#### **Trading Currency**

**GBP** 

#### **Initial Charge**

Nil

#### **Investment Manager**

Copia Capital Management

#### **Management Fee**

0.15% p.a.

#### OCF

0.17% p.a.

## Transaction Cost of underlying funds

0.02% p.a.

#### **Risk Profile**

L&M Passive Adventurous

#### **Gross Income Yield**

2.38% p.a.

#### Expected Minimum Investment Term

5+ years

#### **Description**

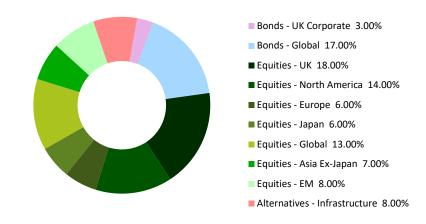
**Objective:** The objective of the Legal & Medical Passive Portfolios is to provide a broadly diversified efficient portfolio for different risk return profiles to grow and preserve capital in real terms over time.

**Strategy:** The strategy uses a Strategic Asset Allocation model of major asset classes with a systematic Tactical Asset Allocation overlay.

**Approach:** This approach is for looking to grow and preserve capital over the long term investment time horizon where there is need for a portfolio diversified across multiple asset classes and geographies. This approach is only available to those clients advised by Legal & Medical Investments Ltd.

#### Asset Mix\*\*

Name	Weighting %
Legal & General Sh Dated GBP Corp Bond Index C Acc	3.00
Vanguard Global ShortTm Corp Bd Idx GBP Hdg Acc	8.00
Vanguard Global Corporate Bond Index GBP Hgd Acc	9.00
Fidelity Index UK P Acc	18.00
Fidelity Index US P Acc	14.00
HSBC European Index Acc C	6.00
Fidelity Index Japan P Acc	6.00
Fidelity Index World P Acc	9.00
Legal & General Global Health & Pharma Index I Acc	4.00
HSBC Pacific Index Accumulation S	7.00
Pictet-China Index-I GBP	4.00
Legal & General Global Emerging Markets Indx C Acc	4.00
VT RM Alternative Income F GBP Acc	4.00
Legal & General Global Infrastructure Index C Acc	4.00





### **L&M Passive Adventurous**

Continued...

#### **Risk**

The model portfolio is managed by Copia Capital Management, the investment manager, to fulfil the model's investment strategy and objectives. The investment manager may make changes to the investments held without notice. Clients are agreeing to the investment model as recommended by an Adviser and may not be investing into the specific assets included in this report. The portfolio report includes the assets held at the date published. The portfolio report will be updated and made available as soon as is practicable following a change made by the investment manager

The value of investments can fall as well as rise and are not guaranteed. Clients may get back less than originally invested. Consideration should be given to whether it is felt that the outcome of any risk assessment is accurate and advice should be sought for factors such as investment objectives, the investment term, attitude to risk, capacity for investment loss and the level of inflation.

Past performance takes into account the charges and expenses of the underlying ETFs and Funds. Other charges, such as Copia's Management Charge, platform and Adviser charges will have the effect of reducing investment performance. This illustrative document is intended for clients where advice has been given by Advisers. Figures quoted relate to the past and past performance is not a reliable indicator of future performance. Models are prepared in accordance with tolerance to risk and not client circumstances. Copia only exercises discretion in terms of the model portfolio's composition and its rebalancing so that it continues to meet its overall generic strategy and objectives; the model is not referable to any specific client. Information from given sources is taken to be reliable and accurate, which Copia cannot warrant for accuracy or completeness.

Although Copia Capital Management's information providers, including without limitation, MSCI ESG Research LLC and its affiliates ("the ESG Parties"), obtain information (the "information") from sources they consider to be reliable, none of the ESG parties warrants or guarantees the originality, accuracy and/or completeness of any data herein and expressly disclaim all express or implied warranties, including those of merchantability and fitness for a particular purpose. The information may only be used for your internal use and may not be reproduced or disseminated in any form and may not be used as a basis, or a component of, any financial instruments or products or indices. Further none of the information can in and of itself can be used to determine which securities to buy or sell or when to buy or sell them. None of the ESG Parties shall have any liability for any errors or omissions in connection with any data herein, or any liability for any direct, indirect, special punitive, consequential or any other damages (including loss or profits) even if notified of the possibility of such damages.

Copia Capital Management, a trading name of Novia Financial plc. Novia Financial plc is a limited company registered in England & Wales, Register Number: 06467886. Registered office: Cambridge House, Henry Street, Bath, Somerset BA1 1JS. Novia Financial plc is authorised and regulated by the Financial Conduct Authority (FRN: 481600).

- \*Realignments may take place as per manager discretion.
- \*\*Best value fund share class available to Copia to be used.
- † Asset Allocation in the offshore bond wrapper may be significantly different to that of other wrappers as certain securities may not be available for investment.



## **L&M Passive Speculative**

#### Managed by Copia Capital Management

#### **Key Information**



#### **Factsheet Date**

31 March 2023

#### **Launch Date**

31 March 2023

#### Wrappers

GIA, ISA, SIPP, Offshore Bond†

#### Min or Max Investment

None

#### **Realignment Frequency**

Every 3 months

#### **Trading Currency**

**GBP** 

#### **Initial Charge**

Nil

#### **Investment Manager**

Copia Capital Management

#### **Management Fee**

0.15% p.a.

#### OCF

0.14% p.a.

# Transaction Cost of underlying funds

0.01% p.a.

#### **Risk Profile**

L&M Passive Speculative

#### **Gross Income Yield**

2.13% p.a.

# **Expected Minimum Investment Term**

5+ years

#### **Description**

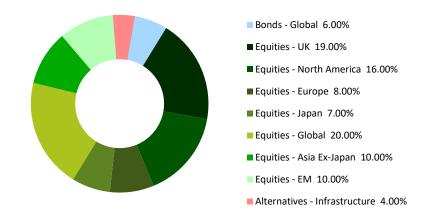
**Objective:** The objective of the Legal & Medical Passive Portfolios is to provide a broadly diversified efficient portfolio for different risk return profiles to grow and preserve capital in real terms over time.

**Strategy:** The strategy uses a Strategic Asset Allocation model of major asset classes with a systematic Tactical Asset Allocation overlay.

**Approach:** This approach is for looking to grow and preserve capital over the long term investment time horizon where there is need for a portfolio diversified across multiple asset classes and geographies. This approach is only available to those clients advised by Legal & Medical Investments Ltd.

#### Asset Mix\*\*

Name	Weighting %
Vanguard Global ShortTm Corp Bd Idx GBP Hdg Acc	6.00
Fidelity Index UK P Acc	19.00
Fidelity Index US P Acc	16.00
HSBC European Index Acc C	8.00
Fidelity Index Japan P Acc	7.00
Fidelity Index World P Acc	15.00
Legal & General Global Health & Pharma Index I Acc	5.00
HSBC Pacific Index Accumulation S	10.00
Pictet-China Index-I GBP	5.00
Legal & General Global Emerging Markets Indx C Acc	5.00
Legal & General Global Infrastructure Index C Acc	2.00
Guinness Sustainable Energy Y GBP Acc	2.00





## **L&M Passive Speculative**

Continued...

#### **Risk**

The model portfolio is managed by Copia Capital Management, the investment manager, to fulfil the model's investment strategy and objectives. The investment manager may make changes to the investments held without notice. Clients are agreeing to the investment model as recommended by an Adviser and may not be investing into the specific assets included in this report. The portfolio report includes the assets held at the date published. The portfolio report will be updated and made available as soon as is practicable following a change made by the investment manager

The value of investments can fall as well as rise and are not guaranteed. Clients may get back less than originally invested. Consideration should be given to whether it is felt that the outcome of any risk assessment is accurate and advice should be sought for factors such as investment objectives, the investment term, attitude to risk, capacity for investment loss and the level of inflation.

Past performance takes into account the charges and expenses of the underlying ETFs and Funds. Other charges, such as Copia's Management Charge, platform and Adviser charges will have the effect of reducing investment performance. This illustrative document is intended for clients where advice has been given by Advisers. Figures quoted relate to the past and past performance is not a reliable indicator of future performance. Models are prepared in accordance with tolerance to risk and not client circumstances. Copia only exercises discretion in terms of the model portfolio's composition and its rebalancing so that it continues to meet its overall generic strategy and objectives; the model is not referable to any specific client. Information from given sources is taken to be reliable and accurate, which Copia cannot warrant for accuracy or completeness.

Although Copia Capital Management's information providers, including without limitation, MSCI ESG Research LLC and its affiliates ("the ESG Parties"), obtain information (the "information") from sources they consider to be reliable, none of the ESG parties warrants or guarantees the originality, accuracy and/or completeness of any data herein and expressly disclaim all express or implied warranties, including those of merchantability and fitness for a particular purpose. The information may only be used for your internal use and may not be reproduced or disseminated in any form and may not be used as a basis, or a component of, any financial instruments or products or indices. Further none of the information can in and of itself can be used to determine which securities to buy or sell or when to buy or sell them. None of the ESG Parties shall have any liability for any errors or omissions in connection with any data herein, or any liability for any direct, indirect, special punitive, consequential or any other damages (including loss or profits) even if notified of the possibility of such damages.

Copia Capital Management, a trading name of Novia Financial plc. Novia Financial plc is a limited company registered in England & Wales, Register Number: 06467886. Registered office: Cambridge House, Henry Street, Bath, Somerset BA1 1JS. Novia Financial plc is authorised and regulated by the Financial Conduct Authority (FRN: 481600).

- \*Realignments may take place as per manager discretion.
- \*\*Best value fund share class available to Copia to be used.
- † Asset Allocation in the offshore bond wrapper may be significantly different to that of other wrappers as certain securities may not be available for investment.